


Accessories Industrial Power Relay RT


- For Industrial Power Relay RT pinnings 3.5 mm / 5 mm; relay height 15.7 mm
- New retainer clip with ejection function
- Easy replacement of relays on a densely packed DIN rail
- No reduction of protection class or creepage/clearance with plastic retainer
- Simple plug-in indicator- and protection modules
- **■** White snap-on marking tags

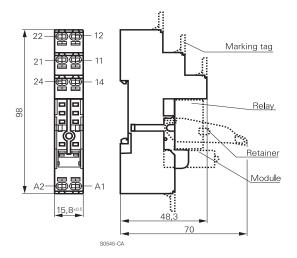


Premium socket with screwless terminals for DIN rail mounting

RT 78 72P Premium socket, logical terminal arrangement

- **■** Screwless Clamps
- Mounting of solid wires without tool
- **■** Double Clamps per terminal
- **■** Jumper links for interconnection
- Open coil circuit for active modules
- Logical terminal arrangement





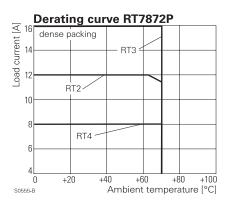
Approvals

VDE Cert. No. 40007571, cULus E135149

Technical data	
Rated voltage/Max. switching voltage AC	240/400 VAC
Rated current	2 x 8 A, 16 A*)
Dielectric strength	
coil-contact circuit	5000 V _{rms}
open contact circuit	1000 V _{rms}
adjacent contact circuits	2500 V _{rms}
Clearance / creepage	
coil-contact circuit	≥ 10/10 mm
Material group of insulation parts	Illa
Insulation to IEC 60664-1	
Type of insulation coil-contact circuit	reinforced
open contact circuit	functional
adjacent contact circuits	functional
Rated insulation voltage	250 V
Pollution degree	2
Rated voltage system	230 / 400 V
Overvoltage category	III

^{*)} For 1 pole relays (16 A) the relay terminals 11-21, 12-22 and 14-24 have to be bridged.

■ Not suitable for bistable relays with 2 coils!





Technical data (continued)

Material compliance: EU RoHS/ELV, China RoHS, REACH, Halogen content refer to the Product Compliance Support Center at www.te.com/customersupport/rohssupportcenter

Ambient temperature range		
for mounting/handling	-20+70°C	
in operation	-40+70°C	
Terminals	screwless	
Wire strip length	12 mm	
Wire cross section		

solid wire 1x0.75/1/1.5mm² 2x0.75/1mm²

with stand. isolation (no oversize isolation) 2x1.5mm²

stranded wire

without bootlace crimp 1x0.75/1/1.5mm²

2x0.75/1mm²

without bootlace crimp with stand. isolation $2x1.5mm^2$ with bootlace crimp $1x0.75/1mm^2$

with bootlace crimp without isolation 2x0.75mm² 1x1.5mm²

or min 18 mm long

For stranded wires with braids 0.05 mm or smaller the use of bootlace crimps is recommended. When using stranded wires without bootlace crimp, the clamp must be opened during insertion.

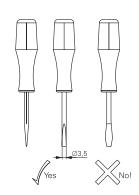
Insertion cycles	A (10)
Max. Insertion Force total	100 N
Mounting distance	≥ 0, dense packing
Weight	36 g
Packaging unit	10 pcs

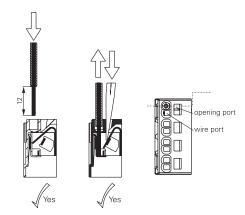
Socket with screwless terminals for DIN rail mounting

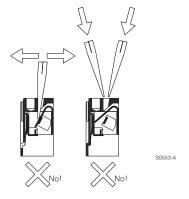
Type		Part Number
RT 78 72P	Premium socket,	1860200-1
	logical terminal arrangement	
	Socket with screwless terminals,	
	pinning 5 mm for DIN rail mounting	

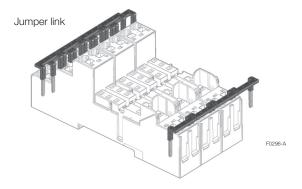
Accessories for RT 78 72P				
Туре		Part Number		
RT 17 017	Plastic retaining clip, relay height 15.7 mm	2022103-1		
RT 17 040	Marking tag	2-1415038-1		
RT 17 0P1	Jumper link, max load 12 A	1860211-1		

How to use, Precautions









Relay



Accessories Industrial Power Relay RT (Continued)

Socket with screw-type terminals for DIN rail mounting

RT 78 724 Socket with screw-type terminals, pinning 3.5 mm for DIN rail mounting

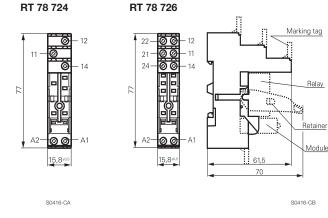
RT 78 726 Socket with screw-type terminals, pinning 5 mm for DIN rail mounting, logical terminal arrangement

■ DIN-rail socket with logical setup of connections (input/output)

■ High quality rising clamp terminals


- **■** Captive combination terminal screws
- **■** Jumper bars for interconnection

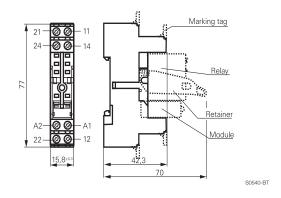




RT 78 725 Socket with screw-type terminals, pinning 5 mm for DIN rail mounting, conventional terminal arrangement

■ Conventional terminal arrangement





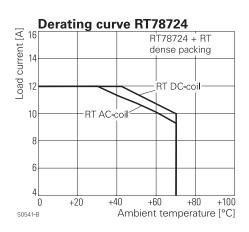
Approvals

VDE Cert. No. 40007571, cULus E135149

Technical data RT787	724/RT78726	RT78725
Rated voltage/Max. switching voltage AC	240/400 V	AC
Rated current	12 A, 2 x 8 A,	16 A*)
Dielectric strength		
coil-contact circuit	5000 V _{rms}	4000 V _{rms}
open contact circuit	$1000 V_{rms}$	1000 V _{rms}
adjacent contact circuits	2500 V _{rms}	2500 V _{rms}
Clearance / creepage		
coil-contact circuit	≥ 10/10 mm	≥ 4.7/4.7 mm
Material group of insulation parts	II	la
Insulation to IEC 60664-1		
Type of insulation coil-contact circuit	reinforced	basic
open contact circuit	func	tional
adjacent contact circ	cuits func	tional
Rated insulation voltage	25	0 V
Pollution degree	:	2
Rated voltage system	230 /	400 V
Overvoltage category	I	II
Material compliance: EU RoHS/ELV, China	a RoHS, REACH,	Halogen content
refer to the Produ	uct Compliance S	Support Center at

^{*)} For 1 pole relays (16 A) the relay terminals 11-21, 12-22 and 14-24 have to be bridged. For 1 pole relays (12 A) the relay terminals 11-12-14 have to be connected to the socket terminals 21-12-24.

■ Not suitable for bistable relays with 2 coils!



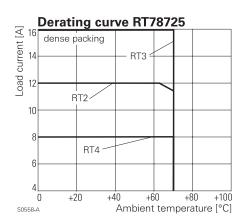
www.te.com/customersupport/rohssupportcenter

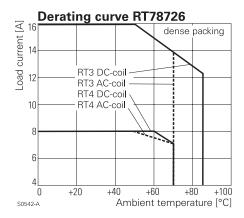


Technical data (continued) RT7	8724/RT78726 RT78725
Ambient temperature range	
for mounting/handling	-20+70°C
in operation	-40+70°C
Terminals	screw
Terminals screw torque acc. IEC 61984	0.5 Nm
max.	0.7 Nm
Wire cross section	
single wire	2 x 2.5 mm ²
fine wire	2 x 2.5 mm ²
with bootlace crimp (DIN 46228/1)	2 x 1.5 mm ²
Insertion cycles	A (10)
Max. Insertion Force total	100 N
Mounting distance	≥ 0, dense packing
Weight	36 g
Packaging unit	10 pcs

Socket wit	th screw-type terminals for DIN	rail mounting
Type		Part Number
RT 78 724	Socket with screw-type terminals, pinning 3.5 mm for DIN rail mounting, logical terminal arrangement	8-1415035-1
RT 78 726	Socket with screw-type terminals, pinning 5 mm for DIN rail mounting, logical terminal arrangement	6-1415035-1
RT 78 725	Socket with screw-type terminals, pinning 3.5 mm for DIN rail mounting, conventional terminal arrangement	1860306-1

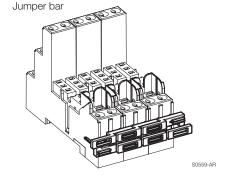
Accessori	es for RT 78 724, RT 78 725, RT	78 726
Type		Part Number
RT 17 017	Plastic retaining clip, relay height 15.7 mm	2022103-1
RT 17 040	Marking tag	2-1415038-1
RT 17 0P1	Jumper bar, max load 12 A for connection of up to 8 RT sockets	1860517-8

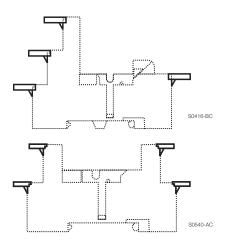




Marking tags

- White marking area 15.5 x 6 mm
- Snaps on socket in up to 4 positions







LED- and Protection Modules for RT 78 72P, RT 78 724, RT 78 725, RT 78 726

Easy insertion of module into the socket

Wiring in parallel to the coil

vvii ii g ii i paraii	or to the o	3II	
Туре			Part Number
PTM T0 0A0	EM09	Protection diode	9-1415036-1
		(standard, A1+,A2-)	
PTM T0 0L0	EM01	Protection diode (A1-, A2+)	1415037-1
PTM U0 524	EM02	RC-network 660 VAC	1-1415037-1
PTM U0 730	EM03	RC-network 110230 VAC	2-1415037-1
PTM V0 524	EM04	Varistor 24 VAC	3-1415037-1
PTM V0 615	EM13	Varistor 115 VAC	6-1415365-1
PTM V0 730	EM05	Varistor 230 VAC	4-1415037-1
PTM D0 730	EM31	Residual current bypass	1415037-2
		RC 110230 VAC	
PTM R0 730	EM29	Residual current bypass	1-1415539-2
		resistor 110230 VAC	





LED			
PTM L0 024	EM18	red LED 624 VDC w.	5-1415036-1
		prot. diode (std, A1+, A2-)	
PTM G0 024	EM12	green LED 624 VDC w.	2-1415036-1
		prot. diode (std, A1+, A2-)	
PTM L1 024	EM08	red LED 624 VDC w.	8-1415036-1
		prot. diode (A1-, A2+)	
PTM L0 060	EM16	red LED 2460 VDC w.	5-1415539-3
		prot. diode (std, A1+, A2-)	
PTM G0 060	EM25	green LED 2460 VDC w.	7-1415539-7
		prot. diode (std, A1+, A2-)	
PTM L0 110	EM19	red LED 60110 VDC w.	2-1415392-1
		prot. diode (A1+, A2-)	
PTM G0 110	EM26	green LED 60110 VDC w.	1-1415539-7
		prot. diode (A1+, A2-)	
PTM L0 220	EM27	red LED 110220 VDC w.	1-1415539-4
		prot. diode (A1+, A2-)	
PTM G0 220	EM28	green LED 110220 VDC w.	1-1415539-6
		prot. diode (A1+, A2-)	
PTM L0 524	EM07	red LED 624 VDC/VAC	6-1415036-1
PTM G0 524	EM11	green LED 624 VDC/VAC	3-1415036-1
PTM L0 560	EM14	red LED 2460 VDC/VAC	1-1415539-3
PTM G0 560	EM30	green LED 2460 VDC/VAC	1-1415539-5
PTM L0 730	EM06	red LED 110230 VAC	7-1415036-1
PTM G0 730	EM10	green LED 110230 VAC	4-1415036-1

Relay Packages

Complete packages consisting of a relay mounted on a socket: see Relay Package RT



Sockets for PCB mount

RP 78 601, Socket with PCB terminals, pinning 3.5 mm



c**FL**us

RP 78 602, Socket with PCB terminals, pinning 5 mm



c**FL**us

Approvals

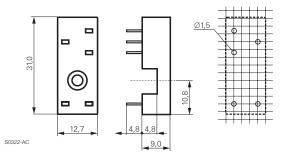
cULus E135149

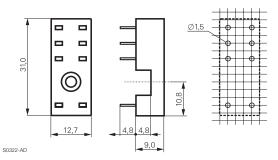
Technical data	RP 78 601/RP 78 602
Rated voltage/max. switching voltage AC	C 240/400 VAC
Rated current	12 A*)
Limiting continous current	see derating curve
Dielectric strength	
coil-contact circuit	4000 V _{rms}
open contact circuit	1000 V _{rms}
adjacent contact circuits	2500 V _{rms}
Clearance / creepage	
coil-contact circuit	≥ 10/10 mm
Material group of insulation parts	Illa
Insulation to IEC 60664-1	
Type of insulation	
coil-contact circuit	reinforced
open contact circuit	functional
adjacent contact circuits	functional
Rated insulation voltage	250 V
Pollution degree	2
Rated voltage system	230 / 400 V
Overvoltage category	III
Matarial compliance, ELL DaUC/ELV Chir	OR DOUC DEACH Hologon content

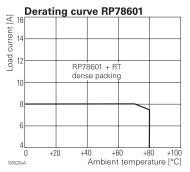
Material compliance: EU RoHS/ELV, China RoHS, REACH, Halogen content refer to the Product Compliance Support Center at www.te.com/customersupport/rohssupportcenter

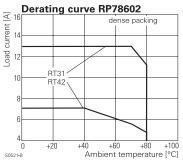
Ambient temperature range -40+80°C			
Terminals	pcb		
Insertion cycles	A (10)		
Max. Insertion Force total	100 N		
Mounting distance	≥ 0, dense packing		
Resistance to soldering heat	270°C / 10 s		
Weight	3 g		
Packaging unit	100 pcs		

^{*)} For 1 pole relays (16 A) the relay terminals 11-21, 12-22 and 14-24 have to be bridged on the PCB.









Sockets with PCB terminals		
Туре		Part Number
RP 78 601	Socket with PCB terminals, pinning 3.5 mm	8-1393234-4
RP 78 602	Socket with PCB terminals, pinning 5 mm	8-1393234-5

Accessories for RP 78 601, RP 78 602		
Туре		Part Number
RT 16 041	Plastic retaining clip RT, relay height 15.7 mm	3-1393161-4
RT 28 516	Metal retaining clip RT, relay height 15.7 mm	1419108-7