400 Series Buccaneer





- Sealed to IP68 when mated
- P68 rating tested at 1.054kg/sq cm (15lb/sq in) 10m depth for 2 weeks
- 2 and 3 pole 8A, 250V rating
- 4, 6 and 8 pole 5A, 125V rating
- Q 2.5mm contact engagement for electrical integrity 'Scoop proof' contacts
- O Contact inserts are part of body moulding
- Cable range from 3 to 7mm
- Overall length (flex + flex in-line) 80mm
- Gold plated contacts
- O Diameter over coupling ring 19.1mm
- Pre-wired, overmoulded cable assemblies

- Flex, Flex In-Line, Front Panel, Rear Panel and PCB mounting body styles
- O Plug and Socket versions in all body styles
- Q Flame Retardant moulding material Polyamide UL94-V0
- O Contacts supplied separately (except PCB versions)
- Sealing caps available to maintain IP68 rating
- Secure sealing system
- Crimp and solder contacts
- O PCB mounting connector supplied with contacts pre-loaded
- Front and rear panel mounting panel connectors
- O CCC, UL, CSA and VDE approvals
- O EN60068-2-52 Test Kb Salt Mist (Cyclic) Marine Severity Level 1

BUCCANEER FOR POWER

400 Series Buccaneer

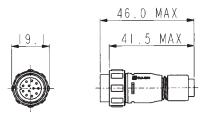


Flex Cable Connector



PX0410

- Mates with Flex In-line or Panel mounting versions PX0401, PX0411, PX0412 & PX0413
- Pin or socket
- 2, 3, 4, 6, 8, 10 or 12 pole
- Screw locking ring
- Contacts supplied separately

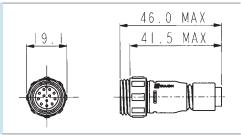


Inline Flex Cable Connector



PX0411

- Mates with Flex Cable connectors PX0400, PX0402 & PX0410
- Pin or socket
- 2, 3, 4, 6, 8, 10 or 12 pole
- For in-line cable connection
- Contacts supplied separately

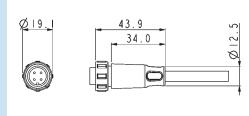


Pre Wired Flex Cable Connector



PX0400

- Overmoulded Flex connector for pre-wired cable assemblies
- Pin or socket
- Cable range 2.5 -9.0mm o/d
- Q 2, 3, 4, 6, 8, 10 or 12 pole
- Mates with PX0401 & PX0411
 Flex In-Line connectors and
 PX0412 & PX0413 panel
 mounting connectors

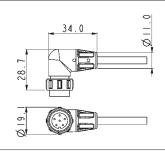


Pre Wired Flex Cable Connector



PX0402

- Right-angled overmoulded
- Flex connector for pre-wired cable assemblies
- Pin or socket
- Cable range 2.5 -9.0mm o/d
- 2, 3, 4, 6, 8, 10 or 12 pole
- Mates with PX0401 & PX0411
 Flex In-Line connectors and
 PX0412 & PX0413 panel
 mounting connectors

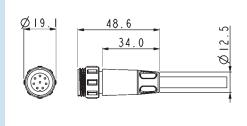


Pre Wired Inline Flex Connector



PX0401

- Overmoulded Flex connector for pre-wired cable assemblies
- Pin or socket
- O Cable range 2.5 -9.0mm o/d
- 2, 3, 4, 6, 8, 10 or 12 pole
- O Mates with PX0400, PX0402 &
- O PX0410 Flex connectors



BUCCANEER FOR POWER

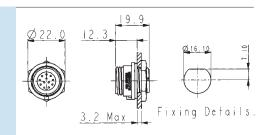
400 Series Buccaneer



Front Panel Mounting Connector



- PX0412
- Mates with Flex Cable connectors PX0410, PX0400 & PX0402
- Front Panel mounting
- Single hole fixing
- Contacts supplied separately
 - 2, 3, 4, 6, 8, 10 or 12 pole



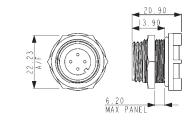
Rear Panel Mounting Connector





PX0413

- Mates with Flex Cable connector PX0410, PX0400 & PX0402
- Rear Panel mounting
- Single hole fixing
- Contacts supplied separately
- 2, 3, 4, 6, 8, 10 or 12 pole



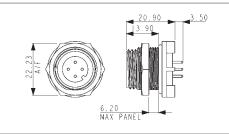
PCB Mounting Connector





PX0413

- Mates with Flex Cable connector PX0410, PX0400 & PX0402
- > PCB Rear Panel mounting
- Straight PC spills
- Supplied with pre-loaded gold plated contacts
- 2, 3, 4, 6, 8, 10 or 12 pole



Sealing Caps and Accessories



PX0480 PX0480/1 PX0481 PX0484

- Maintains IP68 Rating of Unmated Connectors
- PX0480: Fits PX0412 (panel mounting)
- PX0480/1: Fits PX0401 & PX0411 (flex in-line)
- PX0481: Fits PX0400, PX0402
 & PX0410 (flex connector)
- O PX0484: Fits PX0413 (PCB and rear panel mount)

Gland Packs

Part No	Description
PX0482	Pack of 4 pairs cable glands and collets to suit cables from 3.0 to 5.0mm diameter.
PX0483	Pack of 4 pairs cable glands and collets to suit cables from 5.0 to 7.0mm diameter.

BUCCANEER FOR POWER 400 Series Buccaneer



Crimp Contacts

Pole	Current Rating	Pin	Socket	Pack Qty	Cable Acceptance (dia)
2, 3	8A	SA3350	SA3349	10	20 - 24 AWG
4, 6, 8	5A	SA3348	SA3347	10	22 - 26 AWG
10, 12	1A	SA3180	SA3179	10	24 - 28 AWG

Solder Contacts

Pole	Current Rating	Pin	Socket	Pack Qty	Cable Acceptance (dia)
2, 3	8A	SA3350/1	SA3349/1	10	20 - 24 AWG
4, 6, 8	5A	SA3348/1	SA3347/1	10	22 - 26 AWG
10, 12	1A	SA3180/1	SA3179/1	10	24 - 28 AWG

Insertion / Extraction

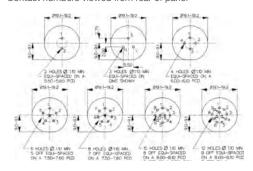
	Poles	Contact Rating	Colour	Part No
Insertion/Extraction Tool	4,6,8	8A	Blue	13027/2
Insertion/Extraction Tool		5A	Red	13027/1
Insertion/Extraction Tool		1A	Green	13027

Crimp tools

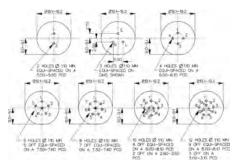
	Poles	Contact Rating	Colour	Part No
Positioner Positioner Positioner 8 Indent Crimp Tool for u	2,3 4,6,8 10,12 use with pos	8A 5A 1A sitioners	Blue Red Green	14025/8AMP 14025/5AMP 14025/1AMP 14025

PX0413 PCB Contact Layout

Sockets Contact numbers viewed from rear of panel



Plugs Contact numbers viewed from rear of panel





2 pole (8 Amp)



3 pole (8 Amp)



4 pole (5 Amp)



6 pole (5 Amp)



8 pole (5 Amp)



10 pole (1 Amp)



12 pole (1 Amp)

BUCCANEER FOR POWER

400 Series Buccaneer

Specifications



Electrical:

 No. Poles:
 2, 3
 4, 6, 8
 10, 12

 Current Rating:
 8A
 5A
 1A

 Voltage Rating (ac/dc):
 250Vac/dc
 125Vac/dc
 50Vacdc

Contact Resistance: $<5m\Omega$

Insulation Resistance: $>10^6 M\Omega$ (@ 500V d.c.)

AC Breakdown voltage: 2.5kV

Operating Temperature:

Flex and panel types -40°C to +80°C Overmoulded -20°C to +60°C

Approvals:

N UL E214972 **CSA** 1273303 VDE 40002226

© CCC 2011010203500398 – 1 Amp Rated

2011010203500399 – 5 Amp Rated 2011010203500400 – 8 Amp Rated

Overmoulded cable assemblies approvals to customer requirements.

Material:

Flex and panel types:
Body Mouldings: Polyamide
Flammability Rating: UL94V-0

UV Resistance: To EN 50021:1999

Overmoulded types:

Body Mouldings: Polyurethane Flammability Rating: UL94V-HB

Contacts: Copper alloy, Gold plated

O Rings: Nitrile
Panel Sealing O Ring: Nitrile

RoHS Compliant

Mechanical:

Sealing: IP68, EN60529:1992+A2:2013 tested

@ 1.054kg/sq cm

(15lb/sq in) 10m depth for 2 weeks

Salt Mist: EN60068-2-52 Test Kb Salt Mist

(Cyclic) Marine Severity Level 1

Cable Acceptance: 3.0 - 7.0mm

Contact Accommodation: 2, 3 pole, 20 - 24 AWG 4, 6, 8 pole, 22 - 26 AWG

10, 12 pole, 24 - 28 AWG

Termination: Crimp, solder and PCB

Insertion/Withdrawal Force:

 No. poles:
 2
 3
 4
 6
 8
 10
 12

 Insertion Force (typ):
 19N 25N 27N 27N 28N 55N 62N

 Withdrawal Force (typ):
 12N 17N 17N 21N 22N 25N 29N

Tightening Torques: Panel mount (PX0412)

Rear fixing nut: 1.0-1.1Nm (9lbf.in.)

Panel mount (PX0413)

Front fixing nut: 1.0-1.1Nm (9lbf.in.)

Cable Retention force:

3.0mm dia 60N 4.0 to 7.0mm dia 80N

Rear panel thread PX0412: M16x1.5

Panel thread PX0413: 18.97x26TPI Whitworth form to

BS84 med fit

Dimensions:

Overall dimensions of connectors when mated together

Flex + Flex In-Line 80mm
Dia. over coupling ring 19.1mm

BUCCANEER FOR POWER 400 Series Buccaneer Specifications



PX04 xx	/ xx	X ,	/ xxxx
Body Styles PX0410 = Flex body PX0411 = Flex in-line body PX0412 = Front panel mounting body PX0413 = Rear panel/PCB mounting body	Number Contacts 02 = 2 pole, 03 = 3 pole, 04 = 4 pole, 06 = 6 pole 08 = 8 pole, 10 = 10 pole, 12 = 12 pole	Contact Type P = Pin, S = Socket	For PX0410 and PX0411 cable connectors - Cable Entry Size: 3035 = 3.0 - 3.5mm (Light Grey) 3540 = 3.5 - 4.0mm (Grey) 4045 = 4.0 - 4.5mm (Green) 4550 = 4.5 - 5.0mm (Red) 5055 = 5.0 - 5.5mm (Yellow) 5560 = 5.5 - 6.0mm (Blue) 6065 = 6.0 - 6.5mm (White) 6570 = 6.5 - 7.0mm (Black)
PX0410/10S/4045 = Flex cable connector, 10 socket contacts with gland and collet for cables between 4.0 and 4.5mm diameter (supplied less contacts). PX0412/08P = Front panel mounting connector, 8 pin contacts (supplied less contacts.) PX0413/06P = Rear panel mounting connector, for 6 pin contacts (supplied less contacts). PX0413/04P/PC = Rear panel/PCB connector, 4 pin contacts, PCB mounting (supplied with contacts loaded).			Cable gland and collet supplied in colour coded pairs. For PX0413 PCB/Rear Panel Mount: PC = Pre-loaded PC pins Blank = no pins supplied For PX0412 Front Panel Mount: Suffix not required - leave blank